Plan Renergency services

Family Activity Home Escape Plan Exercise

Plan your escape today... your life may depend on it tomorrow.



Plan your escape today... your life may depend on it tomorrow.

Anyone who has lived through a fire will tell you how terrifying it is. Sadly, sometimes people don't live to talk about it. We know, because we see the tragic results of fire every day.

Often the victims of fire need not have perished. They did because they did not react quickly enough or because they were not alerted in time to escape. Smoke alarms alert you and are required by law on every storey of your home.

Although schools conduct regular fire drills, most fatal fires happen at home. It is critical to develop an effective home fire safety plan and practice it regularly. This will ensure that if a fire happens, everyone will know exactly what to do.

In more cases than we'd like to remember, help or escape was on the other side of a door, or at the opposite end of a corridor. Lives were lost because people either didn't know or couldn't find their way out of a burning building.

Don't let this happen to you or your loved ones. Use the grid sheet inside this booklet and the accompanying fire safety checklist to eliminate fire hazards and plan your escape route.

Home Fire Safety advice is provided by Caledon Fire and Emergency Services.



Practice and talk about your Fire Escape Plan



Plan to live



Each member of the household should become familiar with the methods of escape and take part in regular fire drills. Fire safety and escape planning is a family affair.

- 1. Pre-arrange a meeting place a safe distance in front of the home to ensure everyone is accounted for and where firefighters will easily find you.
- 2. Make sure family members, overnight guests and babysitters are familiar with your home escape plan. You may wish to post the escape plan where it will be seen by everyone (i.e., on the fridge).
- Have an alternate plan. The main escape route may become impassable because of smoke or fire. Decide in advance who will assist the very young, the elderly or the infirm in the event of an emergency.
- Conduct regular fire drills. Have family members practice escaping 'blind' from every area of the house. Install extra alarms if necessary – in bedrooms where doors are kept closed or for persons who are hard of hearing.

5. Be sure everyone in the household knows how to dial 911 and report a fire as soon as they are safely out of the house or apartment.

Get out and stay out!

Never let anyone go back into a burning building!

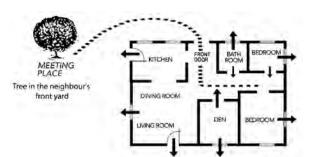
Use this grid to draw a map of your home, similar to the example shown. Prepare a diagram for each floor. Include all emergency exits (at least two exits from each room if possible). Show all walls, doors, windows and stairs. Clearly mark your agreed-upon meeting place away from the home.


Every second counts

Check to see if your house number can be seen from the street in both directions day and night.

Draw your own home escape here

If a fire occurred in your home tonight, would your family get out safely? Everyone must know what to do and where to go when the smoke alarm sounds. Take a few minutes with everyone in your household to make a home fire escape plan. In the grid below, draw a floor plan of your home. You should draw a diagram for each level of your home and show two ways out of every room, if possible.





Protect your home and family from fire

Follow these steps, and keep your self and your family safe from the dangers of fire:

- Smoke alarms provide a precious early warning that can make the difference between living and dying in a fire.
- Install a smoke alarm on every storey of your home, including the basement and outside all sleeping areas.
- We recommend that smoke alarms are installed inside bedrooms and that bedroom doors are closed while you are sleeping.
- Heat, smoke and deadly gases rise. In the event of fire, get low and go underneath the smoke to the nearest exit.
- If you plan to escape via a window, be sure to shut the door to the room before opening the window, otherwise the resulting draft could fan the fire and cut off your escape.
- Closed doors help slow the spread of fire, smoke and gases but make sure you have an alarm inside the bedroom if you sleep with the door closed.
- In the event of fire, shout warnings and get everyone out of your home immediately.
 Once outside, stay out. Never go back into a burning building.
- If your clothes catch on fire, stop, drop to the ground, and roll to smother the flames.

If you need help preparing your fire escape plan, or if you have questions concerning fire safety, please visit Caledon.ca/FireSafety or contact Caledon Fire and Emergency Services at 905-584-2272 ext. 4303.

To test how safe your home is from fire, refer to the Checklist to Fire Safety on the back.

Alarms Save Lives Carbon Monoxide (CO) Alarms

CO is the number one cause of accidental poisoning in North America. Carbon monoxide can come not only from your furnace but from gas stoves and dryers, fireplaces, wood stoves, attached garages, etc. In Ontario, you must have a working CO alarm adjacent to each sleeping area of the home if you have a fuel-burning appliance, a fireplace or an attached garage. It's the law.

Purchase only those detectors recognized by ULC (Underwriters Laboratory of Canada) and bearing a ULC stamp.

Ensure there is a carbon monoxide alarm by every sleeping area in your home. Having an alarm in the furnace room is not required.

When the CO alarm sounds, leave immediately, do not open any windows and call 911 from outside the home.

Test your CO alarm for power by pressing the 'test' button. You can also purchase a test kit from your local hardware store or from the alarm manufacturer.

Smoke Alarms

Most fatal fires occur at night, when people are asleep. Under these circumstances, you can be overcome by smoke and never wake up. Seconds can make the difference between life and death.

Smoke alarms detect smoke in the early stages of a fire and sound a warning. Proven effective, these inexpensive, easy to install devices are either battery operated or electrically connected to household circuits.

Location of Alarms

Install at least one smoke alarm on every storey of your home, and outside all sleeping areas. We recommend that you install smoke alarms inside sleeping areas as well. Smoke rises, so it is important to locate alarms on the ceiling whenever possible (see the manufacturer's recommendations).

If you sleep with your bedroom door closed ensure there is a smoke alarm in the bedroom.

Avoid placing smoke alarms in kitchens and washrooms where steam can accidentally activate alarms. Another option is to install a photoelectric smoke alarm in these rooms.

Testing and Maintenance

Smoke alarms should be tested monthly. Never use an open flame to test your smoke alarm. Test for operation using the test button until the alarm sounds.

If battery operated alarms do not sound, replace the battery and try again. If electrically operated alarms do not sound, check the power and try again. If the alarm still does not sound, replace it immediately.

Clean the alarm detection chamber and protective cover every six months using the soft brush attachment on your vacuum.

Battery Replacement

To ensure proper operation, replace batteries at least once a year (or when intermittent beeping is heard).

If the smoke alarm is activated accidentally, (by cooking fumes for example) ventilate the affected area by opening a window or fanning the alarm with a newspaper.

Always read the manufacturer's instructions for specific installation, maintenance and testing information. Install only ULC (Underwriters Laboratory of Canada) labelled smoke alarms.

Replace or relocate smoke alarms which activate and sound continually for no apparent reason, and every ten years.

Check your way to fire safety – don't give a fire a place to start

How safe are you from fire? Ask yourself these questions. Be honest. If you answer no to any of these questions, you have potentially life-threatening fire hazards in your home.

The best way to protect yourself and your family from the dangers of fire is to eliminate these hazards and develop a fire escape plan. Fire safety is a family affair.

Everyone has role to play in eliminating fire hazards and planning to get out alive.

The best way to protect yourself and for advice on how to prepare a fire escape plan and avoid hazardous situations around the house, please visit Caledon.ca/FireSafety or contact Caledon Fire and Emergency Services at 905-584-2272 ext. 4303.

Prepare a fire escape			In the kitchen			Plan to get out alive		
plan today	Yes	No		Yes	No	-	Yes	No
Does your family have a fire escape plan?	\bigcirc	\bigcirc	Is your oven kept clean and free of grease?	\bigcirc	\bigcirc	Are you in the habit of turning pot handles inward when cooking?	\bigcirc	\bigcirc
Is the plan practiced regularly?	\bigcirc	\bigcirc	When cooking, do you avoid wearing loose clothing with long sleeves?	\bigcirc	\bigcirc	Do you keep a proper fitting lid close at hand when frying?	\bigcirc	\bigcirc
Does your home have at least one smoke alarm on every storey?	\bigcirc	\bigcirc	Do you keep paper towels, tea towels, curtains and other	\bigcirc	\bigcirc	Do you store cookies, cereal and other temptations away	\bigcirc	\bigcirc
Are they tested once a month?	\bigcirc	\bigcirc	combustibles away from heat sources?			from the stove?		
Does your family know how to "stop, drop and roll" if their clothes catch fire?	\bigcirc	\bigcirc	Is cooking supervised closely to prevent boiling over? (This could extinguish a gas	\bigcirc	\bigcirc	Children may get burned climbing onto the stove to reach for an item overhead.	\bigcirc	\bigcirc
Does your family know that they should get low and go underneath the	\bigcirc	\bigcirc	flame and cause a health hazard and result in an explosion.)			Do you check to ensure electrical cords do not run under rugs and are	\bigcirc	\bigcirc
smoke to safety in the eve of fire and dense smoke?	ent		Are children always supervised around	\bigcirc	\bigcirc	never nailed in place?	~	~
Do you check regularly for fire hazards?	\bigcirc	\bigcirc	cooking equipment and advised not to cook without adult supervision?			Are only 15-amp fuses used on lighting and household appliance circuits?	\bigcirc	\bigcirc
Do bedrooms with closed doors have	\bigcirc	\bigcirc				Do you make sure	\bigcirc	\bigcirc
a smoke alarm?			Electrical	Yes	No	that all electrical appliances are turned	\bigcirc	\bigcirc
			Do you check electrical cords and plugs for damage and wear?	\bigcirc	0	off when you go to bed or leave the house?		
								62



Yes

No

Yes No

Smoking Materials

Is everyone aware of the danger of smoking in bed?

Do you provide large safe ashtrays wherever people smoke?

Do you empty ashtrays into a non-combustible container for disposal?

Are matches and lighters kept away from heat and children?

Housekeeping

Do your keep your basement, storeroom, garage and yard clear of rubbish and other combustible waste?

Is all necessary storage kept away from sources of heat, such as the furnace, radiators and portable heaters?

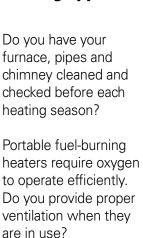
Is the lint trap on your clothes dryer cleaned after each use?



Yes

No

Heating Appliances



Do you keep portable heaters at least one metre (three feet) away from drapes, couches, etc.?

Is your fireplace equipped with close-fitting metal fire screen or heat-tempered glass doors?

Are ashes for disposal kept in metal containers?



Flammable Liquids

Flammable Liquids		
-	Yes	No
Are all flammable liquids, solvents and adhesives stored in approved containers?	\bigcirc	\bigcirc
Are these items stored and used in well-ventilated areas, away from children, sparks or heat?	\bigcirc	\bigcirc
Are all gasoline powered appliances stored outside the house?	\bigcirc	\bigcirc
Are all pressurized aerosol cans stored in a cool place away from heat sources?	\bigcirc	\bigcirc
		AL AND

If, in spite of everything, you do have a fire, remember these important points: Alert everyone in the house/apartment and follow your escape plan. Once outside, alert the Fire Department by phoning 911 as soon as possible from a safe location.



